

Smart Drive ® Electronic Washing Machine

ModelGWL11 US FP WH A

Product Code 96151-B



PRODUCT

Brand Fisher & Paykel

Voltage 110V 60Hz

Model GWL11 US FP WH A

Product Code 96151-B

Fisher & Paykel Appliances

5900 Skylab Road Huntington Beach CA 92647

Telephone: 888 936 7872

CONTENTS

TOP DECK AND ELECTRONICS	6
WRAPPER	10
AGITATOR AND HOSES	12
INNER AND OUTER BOWLS AND PUMP	14
MOTOR	16
NOTES	19

GUIDE TO USING THIS MANUAL

The model covered by this manual is listed on the front cover.

The information detailed in this manual is subject to change without notice, the latest version is indicated by the reprint date and replaces any earlier editions.

The front cover picture shows the type of product and may not necessarily be an exact image of the models covered by the manual.

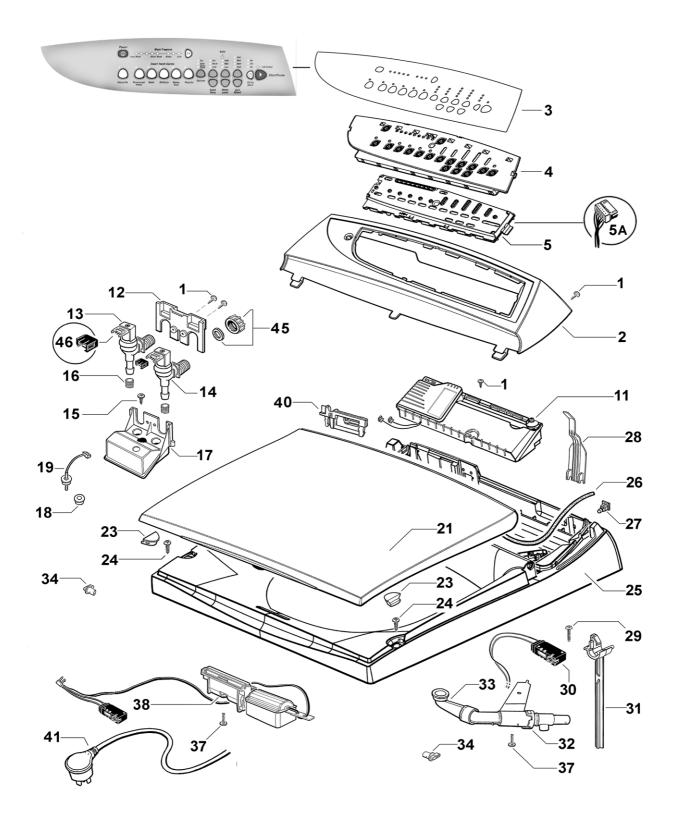
Kit Parts

The components shown in <u>italics with a part number</u> are those parts in the kit which are available also as separate items. In addition, some parts may be supplied with this kit which are not available as separate items and are therefore either not listed or a part number is not shown against the part description in this manual.

All details relating to Technical Bulletins or Notes are shown on a dedicated page. The Technical Bulletin Number shown relates to the bulletin version which is produced for the Global Service Centres.

Parts List Key

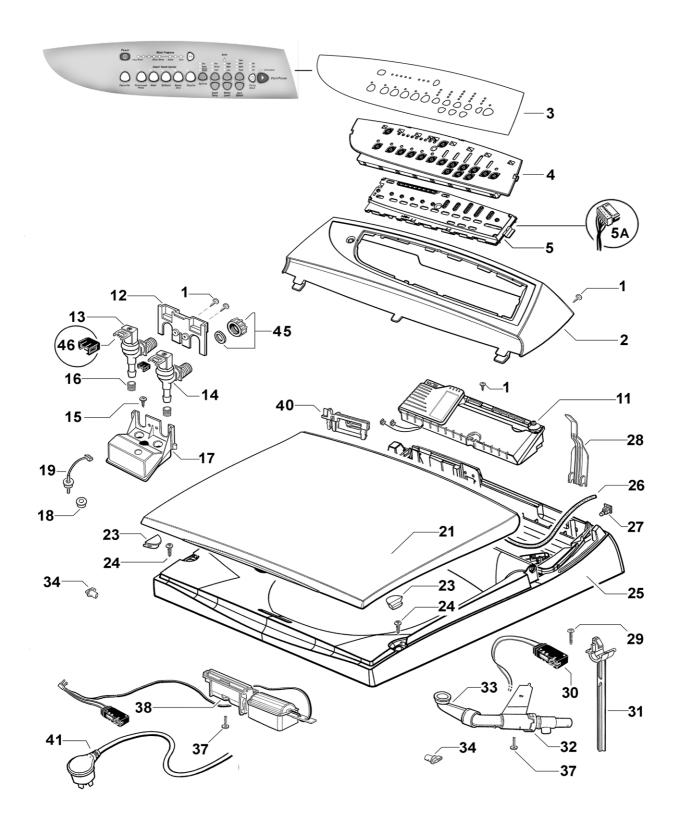
NOT USED	NOT USED As a part, indicates the diagram part reference is not used in this manual.	
italics	Kit components or parts included are shown in <i>italics</i> , refer to above notes: Kit Parts	
NI	As a part reference, indicates the part is not illustrated on the diagram.	



DWG000097

REF	PART	DESCRIPTION
1	611933P	SCREW ST 8X5/8 TA MTS PH ZNPL (PKT 10)
2	420115	CONSOLE PRINTED GWL11
3	420068	PANEL TOUCH GWL11 US FP WH
4	426819	INSERT CONSOLE GW11
5	420090P	DISPLAY GW11
5A	420176	HARNESS DISPLAY GW11
11	420094USP	MODULE MC GWL11/IWL12 ECO 120V
12	425339	BRACKET VALVE SD2
13	420238P	VALVE INLET PROPORTIONAL 24V 16L NH
	Includes 425251	SEAL INLET VALVE
14	420237P	VALVE INLET DIGITAL 24V 10L NH
	Includes 425251	SEAL INLET VALVE
15	611986P	SCREW ST 8X20MM HILO PAN PH (PKT 10)
16	425251	SEAL INLET VALVE
17	420845	KIT CHAMBER INLET ASSY SD200
	Includes 420416	SEAL CHAMBER INLET BLANK
	Includes 426752	SEAL THERMISTOR SS
18	426752	SEAL THERMISTOR SS
19	479193P	KIT THERMISTOR & SEAL UL
	Includes 426949	THERMISTOR ASSY SD200 UL
	Includes 426752	SEAL THERMISTOR SS
	Includes 479165	LEAFLET THERMISTOR SD200
21	426796P	LID L11 WHITE PKD
23	426793P	BUFFER LID SD11 (PKT 2)
24	611812P	SCREW ST 10X5/8 MSH PAN PH SS430 (PKT 10)
25	420759	TOP DECK SD14L WH
26	426273	GASKET CONSOLE FOAM CUT
27	422402	NUT SNAP IN SPIRE P0071/05/01/00
28	420133	COVER WIRING TOPDECK SD11
29	611801P	ST M3X18 PLASTITE PAN PH ZNPL (PKT 10)
30	420313	KIT SEALED OOB ASSY MICROSWITCH SEALED 6.3 TABS
		BRACKET OOB SD2
		LEVER BALANCE SWITCH
		CRIMP SPLICE UTILUX H2047/1000
		TIE CT120M ACTIVE
		LABEL ADH ZIG ZAG ORANGE
		LEAFLET KIT SEALED
0.4		
31	426474	LEVER BALANCE CUPPED
32	420143	NOZZLE ASSY SD11
	Includes	BODY NOZZLE SD11
	Includes	. 16.1611.1162222
	Includes	O'II NOZZZZ
22	Includes	SPRING NOZZLE
33	425974	ELBOW NOZZLE SD3

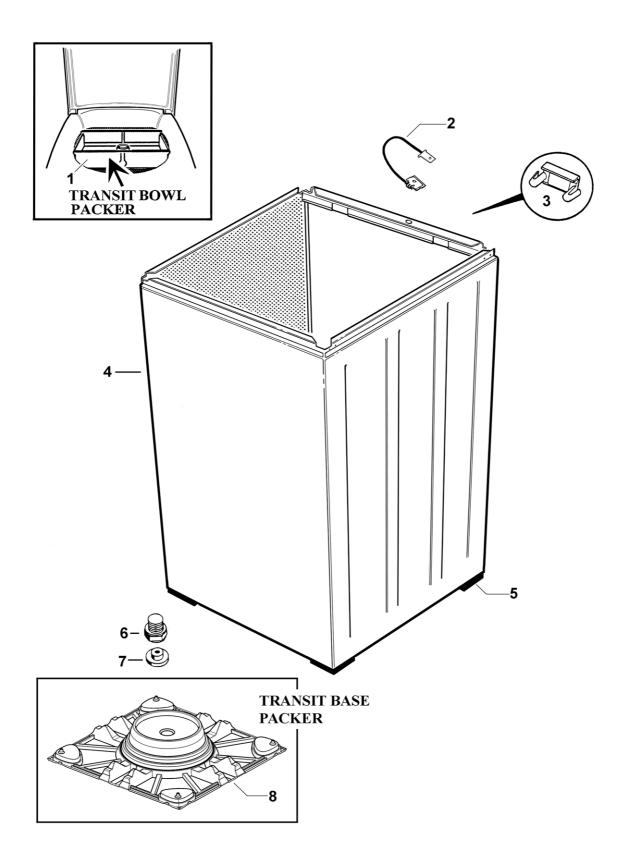
Continued next page



DWG000097

REF	PART	DESCRIPTION
34	426825	HINGE LID SD11
37	611808P	SCREW ST 8X1/2 PAN PH SS 430S (PKT 10)
38	420429	LIDLOCK & HARNESS ASSY SD11
40	420738	CLAMP HARNESS TOP DECK
41	420755	CORD SET SD US STRAIN RELIEF
45	388491	CAP VALVE BLANKING
	Includes 420017	CONNECTOR SEAL VALVE CAP
46	420479P	CLIP RETAINING RAST CONNECTOR - INLET VALVE (PKT 2)

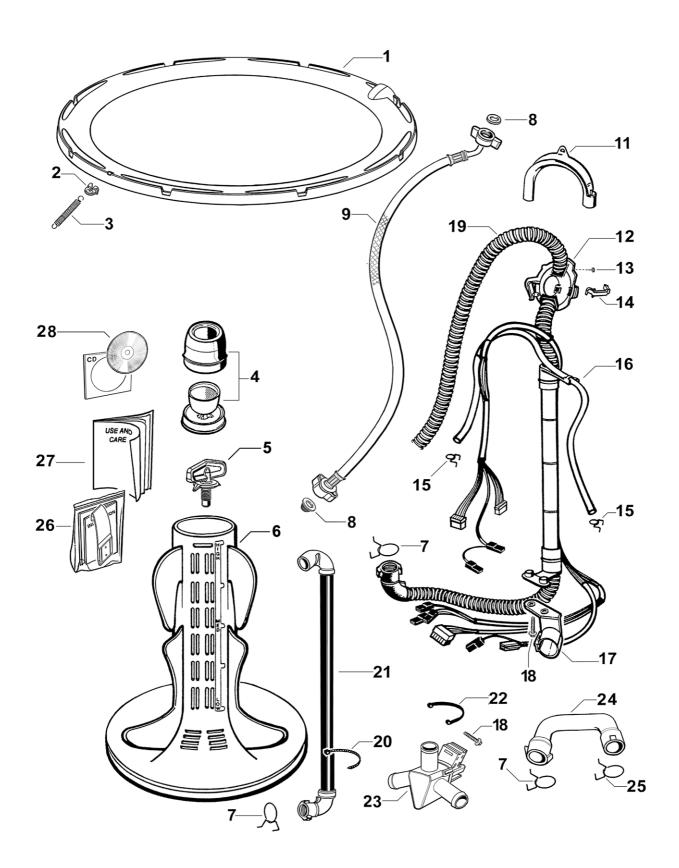
WRAPPER



WRAPPER

REF	PART	DESCRIPTION
1	420071	PACKER BOWL L11
2	426512	WIRE CABINET EARTH SD200
3	426058	COVER EARTH CLIP
4	426663P	WRAPPER ASSY 7 PKD
	Includes 426058	COVER EARTH CLIP
	Includes 426153	FOOT LEVELLING
	Includes 426621	WIRE CABINET EARTH CLIP
	Includes 426657	CORNER CABINET BOTTOM
5	426657	CORNER CABINET BOTTOM
6	472969P	KIT FOOT & INSERT
	Includes	FOOT LEVELLING
	Includes	INSERT FOOT
7	479183	INSERT FOOT (PKT 4)
8	420051	PACKER BTTM VAC FORMED USA

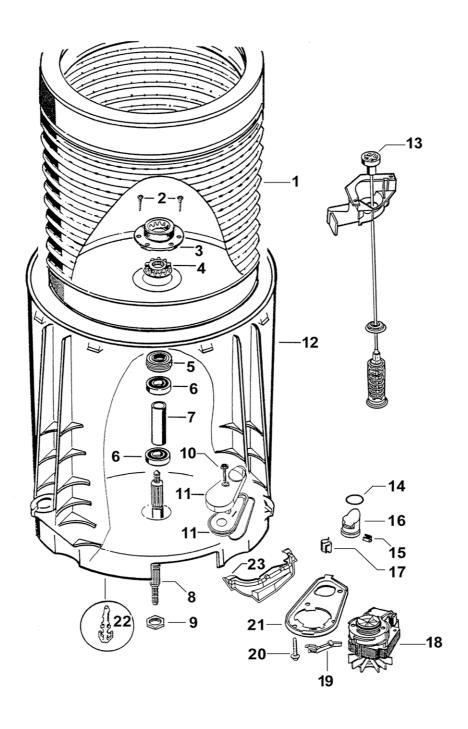
AGITATOR AND HOSES



AGITATOR AND HOSES

REF	PART	DESCRIPTION
1	426809P	NECK RING ASSY L11
	Includes 426812	NECK RING L11 LT GREY
	Includes 420197	CLIP BIAS SPRING
	Includes 420122	SPRING BIAS
2	420197	CLIP BIAS SPRING SD11
3	420122	SPRING BIAS SD11
4	426993P	DISPENSER ASSY WHITE
5	420665	BOLT AGITATOR
6	425025P	AGITATOR PKD
7	422500	CLAMP HOSE 031.5
8	420016P	KIT FILTER / CONNECTOR SEAL (2 EACH)
	Includes 420016	FILTER INLET MIFLEX (2)
	Includes 420017	CONNECTOR SEAL MIFLEX (2)
9	420079	HOSE INLET ASSY USA NH BRASS MIFLEX
	Includes 420016	FILTER INLET MIFLEX (2)
	Includes 420017	CONNECTOR SEAL MIFLEX (2)
11	422808	GUIDE OUTLET HOSE
12	426455	FIXTURE DRAIN HOSE
13	611933P	SCREW ST 8X5/8 TA MTS PH H5 (PKT 10)
14	425487	CLIP FIXTURE DRAIN HOSE
15	425611	CLAMP HOSE 08.5 TALL GRIP
16	425299	TUBE PRESSURE SENSOR SD2
17	425503	BRACKET DRAIN HOSE
18	425150P	SCREW ST 1/4 X 1" PLASTITE (PKT 10)
19	420126	HOSE & HARNESS ASSY SD11 ECO
20	621954	TIE T30R 150X3.5 HAMER
21	426863	HOSE RECIRC ASSY SD10
22	426958	CLAMP DIVERTER VALVE
23	426862P	VALVE DIVERTER SD10
	Includes 420301	COVER DIVERTER VALVE
	Includes 420311	LABEL – "DO NOT REMOVE COVER FROM VALVE"
24	426695	HOSE PUMP DIVERTER
25	422503	CLAMP HOSE 028
26	479273	KIT CATCH LID
	Includes 479263	CATCH LID PARTIAL OPENING
	Includes 479278	TAPE FOAM DIE CUT 46X40X1
	Includes 479272	LEAFLET INSTALLATION CATCH LID
27	420653	BOOK USE & CARE GW11 US-CA
28	420353	COMPACT DISC – ALL US PRODUCT
NI	479314	CARD WARRANTY REGISTRATION ALL PRODUCT NZ/AU

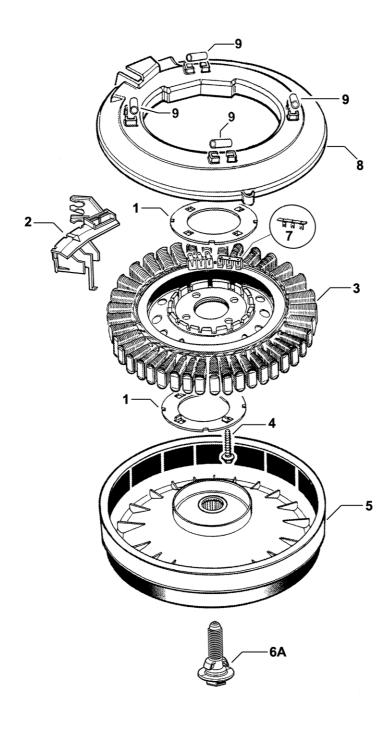
INNER AND OUTER BOWLS AND PUMP



INNER AND OUTER BOWLS AND PUMP

REF	PART	DESCRIPTION
1	426099P	BOWL INNER 700 ASSY PKD
	Includes 425080	SPLINE DRIVEN
	Includes 425131	SCREW CLUTCH (3)
	Includes 425596	SPLINE DRIVE ASSY
2	425131P	SCREW CLUTCH (PKT 10)
3 & 4	479318	KIT SPLINE DRIVE
	Includes 425080	SPLINE DRIVEN
	Includes 425596	SPLINE DRIVE ASSY
5	425009P	LIPSEAL PKD
6	425006P	BEARING 6005LLU PKD
7	425007	SPACER BEARING
8	420794P	KIT SHAFT SHORTENED
	Includes 420664	BOLT ROTOR
	Includes 420665	BOLT AGITATOR
	Includes 479359	INSTRUCTION SHEET
9	425171	NUT BEARING
10	425162P	SCREW COVER (PKT 10)
11	479188P	KIT DRAIN CAP HOOD & IMPELLOR
	Includes 425115	SEAL PUMP CAP
	Includes 420319	IMPELLOR INSERT ASSY
	Includes 426939	CAP PUMP RIBBED
	Includes 426940	HOOD PUMP
12	425925P	BOWL OUTER ASSY 700 PKD (NOTCH TO BE CUT OUT FOR RECIRCULATING HOSE)
	Includes 425006	BEARING 6005LLU
	Includes 425007	SPACER BEARING
	Includes 425009	LIP SEAL
	Includes 425115	SEAL PUMP CAP
	Includes 425162	SCREW COVER
	Includes 426939	CAP PUMP RIBBED
	Includes 426940	HOOD PUMP
13	426750P	SUSPENSION ASSY SQUASHED (PKT 4)
14	425149	SEAL O RING PRESSURE CHAMBER
15	613710	CLIP EDGE
16	425097	PLUG PRESSURE CHAMBER
17	613709	CLIP PIPE UNITED CARR FT19280-ZNPL
18	420325P	PUMP DRAIN 110V 60Hz
	Includes 420319	IMPELLOR INSERT ASSEMBLY
19	425128	CLIP PUMP RETAINING
20	425150P	SCREW ST 1/4 X 1" PLASTITE (PKT 10)
21	425028	BRACKET PUMP
22	472867	CLIP WIRING OUTER BOWL

MOTOR



MOTOR

REF	PART	DESCRIPTION
1	426174P	CLAMP PLATE STATOR LANCED (PAIR)
2	420296P	SENSOR ROTOR POSITION MK 2
	Includes 472867	CLIP WIRING OUTER BOWL
3	426454P	STATOR SD200 PKD
4	426835P	SCREW STATOR (PKT 10)
5	425620P	ROTOR FERRITE PKD
6	420664	BOLT ROTOR
7	425104	BRIDGE TERMINAL
8	425961	SHIELD MOTOR SD UL
9	426145	TUBE BUFFER SHIELD UL

NOTES